

Reliability in a small package





Engineered toward Industrial Devices

Featuring an **RS-232/RS-485 serial port**, the BR1 Mini M2M is your best solution to bring connectivity to versatile industrial equipment and IoT devices.







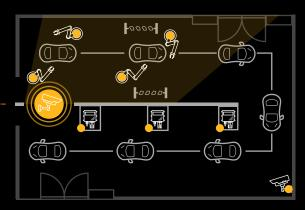






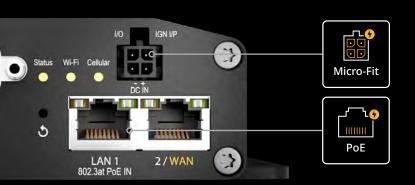






Our advanced **InTouch** technology allows for secure remote monitoring and management of your linked industrial device through a single cloud platform.







Flexibility in Power and Ports

Power the device via **PoE or Micro-Fit connector**, allowing for flexible installations no matter your requirements.





Instant Connectivity

Gone are the days of agonizing over which cellular service to choose or needing to manage physical SIM cards. Experience instant cellular connectivity with a subscription to our eSIM-based **SFC 5G/LTE data plans**. Leave the troubles to us while you concentrate on what truly matters.









Improved Dual-band Wi-Fi

Deploy more devices in the same location with no worry of network congestion. Have the option to collect data from your IoT machines from afar, helping admins save time and stay safe.



Ruggedized and Reliable


The BR1 Mini M2M is built for maintaining a stable connection while withstanding tough environments, such as factories, power plants and outdoor deployments.













1x GE WAN/LAN port1

Specifications

1x Embedded Cellular Modem with

Redundant SIM Slots

1x 10/100/1000M Ethernet **LAN Interface**

Wi-Fi Interface Simultaneous Dual-Band (2.4GHz / 5GHz)

> Wi-Fi 5, 2X2 MIMO Wi-Fi WAN1 and/or AP

SpeedFusion features Hot Failover¹ / WAN Smoothing¹

Bandwidth Bonding¹

Number of

SpeedFusion Peers $2/5^{2}$

Feature GPIO, Ignition Sensing,

Serial communication (RS-232 / 485)

Router Throughput 300Mbps

SpeedFusion VPN Throughput

- No Encryption 80Mbps

- 256-bit AES 20 Mbps / 60Mbps ²

Recommended Users 1-60

Cellular Data Rate ³ (Downlink/Uplink)

CAT-4: 150 Mbps/50 Mbps

2x SMA Cellular Antenna Connectors **Antenna Connectors**

> 2x RP-SMA Wi-Fi Antenna Connectors 1x SMA GPS Antenna Connector

Power Input Power Port: 10V - 30V DC

AC Adapter: AC Input 100V-240V / DC Output 12V

Power over Ethernet 802.3at

Power Consumption 13W (nominal), 18W (max.)

Dimension 5.1 x 4.2 x 1.4 inches / 129.5 x 107 x 35 mm

Weight 1 pound / 455 grams

-40° - 149°F / -40° - 65°C **Operating Temperature**

Humidity 15% – 95% (non-condensing)

Certifications FCC, IC

C1D2 **PTCRB**

UL+CUL (60950-1 / 62368-1)

1x BR1 Mini M2M **Package Content**

2x LTE Antennas (ACW-235)

2x Dual Band Wi-Fi Antennas (ACW-342) 1x GPS Active Antenna (ACW-232) 1x 12V 2A 4pin Power Supply (ACW-632)

SIM Card Size Nano-SIM (4FF)

Warranty 1-Year Limited Warranty

Specifications are subject to change without notice.

¹ Enabled with a PrimeCare subscription or a feature pack add-on license.

² Requires a PrimeCare subscription, complimentary for the first year. ³ Maximum theoretical data rate.



Ordering Information

Product Code MAX-BR1-MINI-M2M-LTE-US-T-PRM Embedded Modem(s): 1x CAT-4	Regions^ North America* *US Carrier Certifications: AT&T, T-Mobile, Verizon, FirstNet	LTE Bands B2, B4, B5, B12, B13, B14, B66, B71	3G Bands WCDMA/HSPA+/DC-HSPA+: B2, B5
MAX-BR1-MINI-M2M-LTE-E-T-PRM Embedded Modem(s): 1x CAT-4	APAC/EMEA	B1, B3, B5, B7, B8, B20, B38, B40, B41	WCDMA/HSPA+/DC-HSPA+: B1, B5, B8
MAX-BR1-MINI-M2M-LTE-MX-T-PRM Embedded Modem(s): 1x CAT-4	APAC, Latin America, Malaysia, Indonesia	B1, B2, B3, B4, B5, B7, B8, B28, B40	WCDMA/HSPA+/DC-HSPA+: B1, B2, B5, B8

 $^{^{\}wedge}$ Regions are for reference only. For specific location compatibility, please refer to the bands.

Featured Add-on

Product Code	Description		
PRM-A-1Y / PCP-A-1Y	PrimeCare A / PrimeCare+ A (1-Year)		
PRM-A-2Y / PCP-A-2Y	PrimeCare A / PrimeCare+ A (2-Year)		
PRM-A-4Y / PCP-A-4Y	PrimeCare A / PrimeCare+ A (4-Year)		
MAX-BR1-MINI-LC-FP	Feature pack for BR1 Mini M2M enables Ethernet WAN, Wi-Fi WAN, Hot Failover, WAN Smoothing and Bandwidth Bonding		
ANT-MB-22G-S-B-6	5-in-1 Cellular and Wi-Fi Antenna System with GPS Receiver (Black)		
ANT-MB-22G-S-W-6	5-in-1 Cellular and Wi-Fi Antenna System with GPS Receiver (White)		
ACW-634	10ft DC Power Cable		
ACW-639	Dual Serial Y-Cable		
ACW-DIN-BR1-MINI	DIN Rail mount kit		



Deep Dive

LAN

Software Pepwave MAX Firmware **Advanced QoS** Individual Bandwidth Limit

Application Prioritization WAN Support for PPPoE, Static IP, DHCP · SIP, HTTPS, VPN QoS

 Custom Application QoS WAN Link Health Check Bandwidth Allowance Monitor Support for Dynamic DNS services Networking NAT and IP Forwarding

WAN Port Convertible into LAN Port Static Routes

Port Forwarding **DHCP Server for LAN Clients** Many to One, One to One NAT

Extended DHCP Option NAT Pool **DHCP** Reservation SIP ALG, H.323 ALG **DNS Proxy for LAN Clients** UPnP, NAT-PMP VLAN on LAN Support

Captive Portal Support for Wired and Wireless LAN clients Security

Stateful Firewall Support RADIUS Authentication

DoS Prevention Time and Usage Quotas on Open Access Mode

Web Blocking Built-in Customizable Splash Page

Complete VPN Solution SpeedFusion VPN/SpeedFusion **Device Management** Web Administrative Interface **‡** Hot Failover Command Line Interface

‡ Site-to-Site VPN **InControl Cloud Management** ‡ 256-bit AES Encryption **Email Notification**

‡ Pre-shared Key Authentication **Active Client & Session Lists** ‡ IPsec VPN (Network-to-Network)^ **Bandwidth Usage Statistics**

Syslog Service SNMP v1, v2c and v3

[^] IPsec VPN supports connection with Cisco, Juniper, Peplink, or Pepwave devices